## PUBLISHED COURSE ANALYSIS



Publishing date: 2016-12-22

A course analysis has been carried out and published by the course convener.

The Karlstad University evaluation tool is owned by the Professional Development Unit and is managed by the systems group for educational administration, Student Centre.

Number of first registrations<sup>[1]</sup>:

Web Design and Digital Imaging, 15 ETCS cr. (MKGA43)

Course convener: Håkan Liljegren

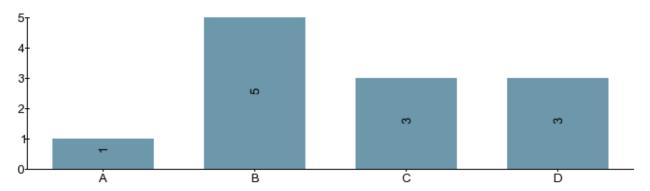
Basic LADOK data Course Data

Number of questionnaires answered: 12 Course Code: MKGA43 Application Code: 28398

Semester: HT-16 Start Week: 201635 End Week: 201644 Pace of Study: 100% Form of Study: Campus

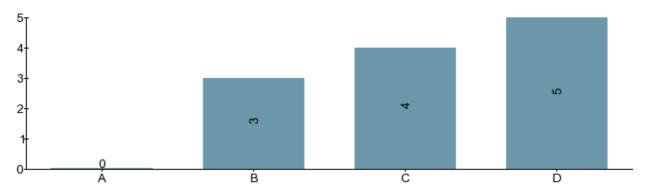
## Changes suggested in the course analysis of the previous course date:

1. During the course I developed the knowledge, skills and other competencies described in the learning outcomes.



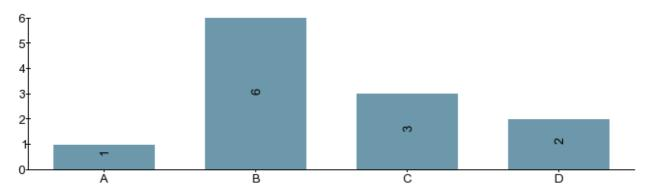
- A) To a very great extent
- B) To a great extent
- C) To a certain extent
- D) To a very little extent/Not at all

2. In the examinations, I had the opportunity to demonstrate if I have acquired the knowledge, skills and other competencies described in the learning outcomes.



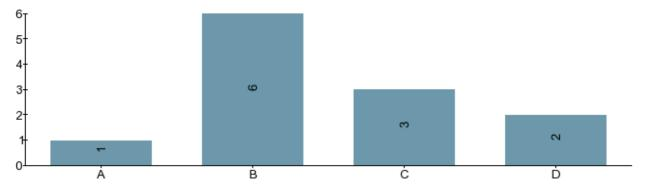
- A) To a very great extent
- B) To a great extent
- C) To a certain extent
- D) To a very little extent/Not at all

3. On average, I spent the following number of hours on coursework per week:



- A) More than 40 hours (or more than 20 hrs at 50% study pace, more than 10 hrs at 25% study pace)
- B) Between 30-39 hours (or between 15-19 at 50% study pace, between 8-10 at 25% study pace)
- C) Between 20-29 hours (or between 10-14 at 50% study pace, between 5-7 at 25% study pace)
- D) Less than 20 hours (or less than 10 at 50% study pace, less than 5 at 25% study pace)

4. During the course, I have found that teachers and other staff have been:



- A) Professional and very accommodating
- B) Professional and accommodating
- C) Professional
- D) Deficient

## should also be analysed here. Any effect of joint courses should be commented on.

This semester we remade the course according to the digital imaging part. That unfortunately made the flow of the course a bit unclear, especially for the students. As a whole we got very positive feedback for the new form but negative feedback on the flow of information. And we admit that the changes made the course better but that it made some unforeseen problems that we need to fix to the next time. One of those things was that the project pitch was too late in the course, and therefore the project description was handed out too late that in turn made the students stressed over the group project.

## Suggestions for changes to the next course date.

The next semester is already planned differently with the project pitch earlier in the course. That will hopefully solve most of the problems as we think that was the main reason for the misplanninög of the course. We will also hand out all requirements for all assignments early in the course.

1. Number of first registrations for a course: First registration = the first time a student registers for a specific course.